

DNC A lap was defaulted (pink background)

DNF Did Not Finish the race

Overall Place

Description

Overall Place

Male Team : 2 Entries	O'all Dif	Individual Leg Splits				
Cat Pl Athlete or Team Name O'all Pl	Race Time Cat Dif	Swim 1 : 1.79 Km	Swim 2 : 2.53 Km	Swim 3 : 2.76 Km	Swim 4 : 1.87 Km	
1 3 Mates and a Carp Male Team	31:49 2:30:34	Greg Mitchell 29:18 30 1 18 3	Matty Hardy 42:58 10 1 7 2	Tyrone Compton 49:10 9 2 6 2	Mick Hanbury 29:08 13 1 10 1	
2 Fotitude Performance Coaching Male Team	36:24 2:35:09 4:35	Daryl Read 29:26 31 2 19 4	David Williams 47:34 18 2 12 3	Todd Hayword 45:48 7 1 5 1	Hayden Price 32:21 24 2 15 3	

Sri Chinmoy National Capital Swim

Results Key...

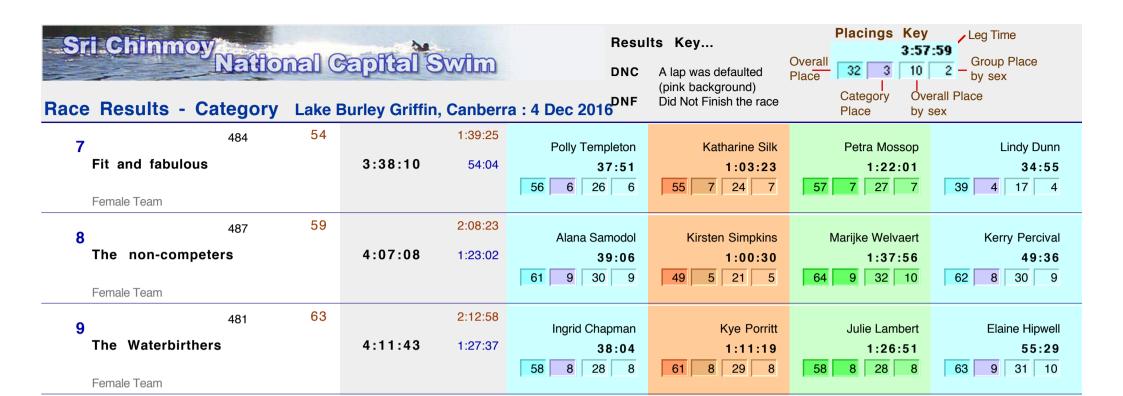
DNC A lap was defaulted (pink background)

DNF Did Not Finish the race

Overall Place

by sex

Female Team : 9 Er	ntries			O'all Dif		Individual	Leg Splits	
Cat Pl Athlete or Team	Name	O'all Pl	Race Time	Cat Dif	Swim 1 : 1.79 Km	Swim 2 : 2.53 Km	Swim 3 : 2.76 Km	Swim 4 : 1.87 Km
1 Claire and Katie Female Team	489	19	2:44:06	45:21	Claire Fishpool 29:07 1 10 1	Katie Binstock 47:58 20 1 8 1	Claire Fishpool 57:21 18 1 7 1	Katie Binstock 29:40 17 1 6 1
2 Just keep swimm Female Team	488 ning	33	2:56:51	58:06 12:45	Jacqui Pham 32:14 43 2 16 2	Chaitanya Oehmigara 50:26 28 2 13 2	Lauren Hendriks 1:01:19 30 3 12 3	Michelle Welch 32:52 30 3 12 3
Female Team	485	46	3:19:12	1:20:27 35:06	Stephanie Anderson 33:58 48 3 19 3	Merilyn Basset 1:13:58 64 9 32 10	Heather Gow-Carey 59:54 26 2 10 2	Liz Draper 31:22 20 2 8 2
4 Three Generation Female Team	483 I S	47	3:22:03	1:23:18 37:57	Emma Rees 34:58 50 4 20 4	Indira Shinn Rees 57:08 47 3 19 3	Indira Shinn Rees 1:10:26 46 5 21 5	Helen Gray 39:31 52 6 24 6
5 Moby Chicks Female Team	482	48	3:25:06	1:26:21 41:00	Melissa Nickols 38:02 57 7 27 7	Rebecca Fabrizi 57:44 48 4 20 4	Claire Stutchbury 1:07:22 41 4 18 4	Megan Carters 41:58 54 7 25 7
6 All At Sea Female Team	486	49	3:27:50	1:29:05 43:44	Liz Eedle 35:48 53 5 23 5	Karen Foat 1:02:56 54 6 23 6	Jessica Faulks 1:12:26 48 6 22 6	Samantha Rampant 36:40 44 5 20 5





DNC A lap was defaulted (pink background)

DNF Did Not Finish the race

Overall Place

Overall Place

Overall Place

Overall Place

Overall Place

Place

Overall Place

Overall Place

by sex

Mixed Team : 4 E	ntries			O'all Dif		Individual	Leg Splits	
Cat Pl Athlete or Tea	m Name	O'all Pl	Race Time	Cat Dif	Swim 1 : 1.79 Km	Swim 2 : 2.53 Km	Swim 3 : 2.76 Km	Swim 4 : 1.87 Km
1 The Swimpson Mixed Team	403 I S	7	2:23:00	24:15	Oscar Johnston 24:10 9 2 6 2	Kylie Messgae 46:19 15 3 4 1	Guy Jones 45:41 6 1 4 1	Oscar Johnston 26:50 7 2 5 2
2 Just Keep Swi	404 mming	25	2:50:19	51:34 27:19	Rowan Beggs-French 23:53 8 1 5 1	Rowan Beggs-French 41:39 6 1 4 1	Amy Beggs-French 1:05:26 37 2 16 1	Daina Hyatt 39:21 51 4 23 1
3 Pat-O's Despai	402 ir - #4Pet	31 e	2:55:44	56:59 32:44	Jacqueline Oberg 33:23 46 3 18 1	Jason Pattison 42:10 8 2 6 2	Andrew Oberg 1:13:45 50 4 27 2	Jason Pattison 26:26 6 1 4 1
4 Vikings 4 Mixed Team	401	56	3:45:51	1:47:06 1:22:51	Sue Wirken 44:00 62 4 31 2	Emma Parker 1:11:28 62 4 30 2	Sue Bowden 1:13:29 49 3 23 2	Geoff Williams 36:54 46 3 26 3







DNC A lap was defaulted (pink background)

DNF Did Not Finish the race

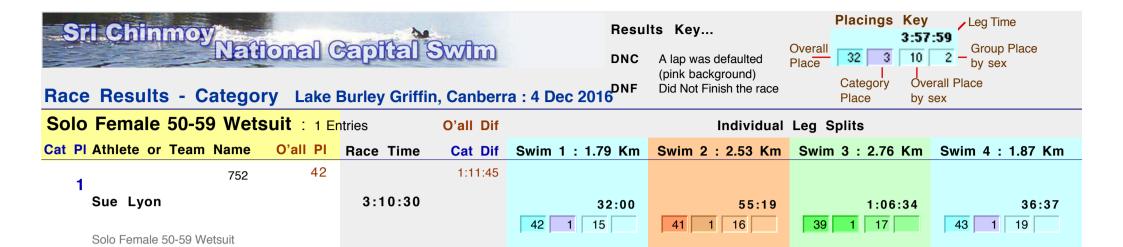
Overall Place

Description

Overall Place

Male Team All Over 60	: 2 Entries		O'all Dif	Individual Leg Splits				
Cat PI Athlete or Team Name	O'all Pl	Race Time	Cat Dif	Swim 1 : 1.79 Km	Swim 2 : 2.53 Km	Swim 3 : 2.76 Km	Swim 4 : 1.87 Km	
1 The Old Guys Male Team All Over 60	22	2:48:33	49:48	Alex Gosman 28:11 22 1 14 2	Alex Gosman 49:44 26 1 14 4	Terry Dixon 57:55	Terry Dixon 32:43 28 1 18 4	
2 Anything's possible Male Team All Over 60	61	4:10:33	2:11:48 1:22:00	Geoff Barker 48:19 64 2 32 5	Ron Brent 1:02:24 53 2 31 5	John Kennedy 1:14:06 51 2 28 5	Lachlan Lewis 1:05:44 64 2 33 5	







DNC A lap was defaulted (pink background)

DNF Did Not Finish the race

Overall Place

Description

Overall Place

Solo	Solo Female 60-69 : 2 Entries				O'all Dif		Individual Leg Splits				
Cat P	Athlete or Team Na	ame	O'all Pl	Race Time	Cat Dif	Swim 1 : 1.79 Km	Swim 2 : 2.53 Km	Swim 3 : 2.76 Km	Swim 4 : 1.87 Km		
1		342	44		1:16:53						
	Jannion Di Tomma	so		3:15:38		33:01	56:54 46 1 18	1:09:46	35:57 42 1 18		
	Solo Female 60-69					44 1 17	40 1 10	43 1 20	42 1 10		
2		341	53		1:37:12						
_	Pauline English			3:35:57	20:19	36:40	1:01:44	1:18:19	39:14		
	Solo Female 60-69										



DNC A lap was defaulted (pink background)
DNF Did Not Finish the race

Overall Place

Overall Place

Overall Place

Overall Place

Category Overall Place

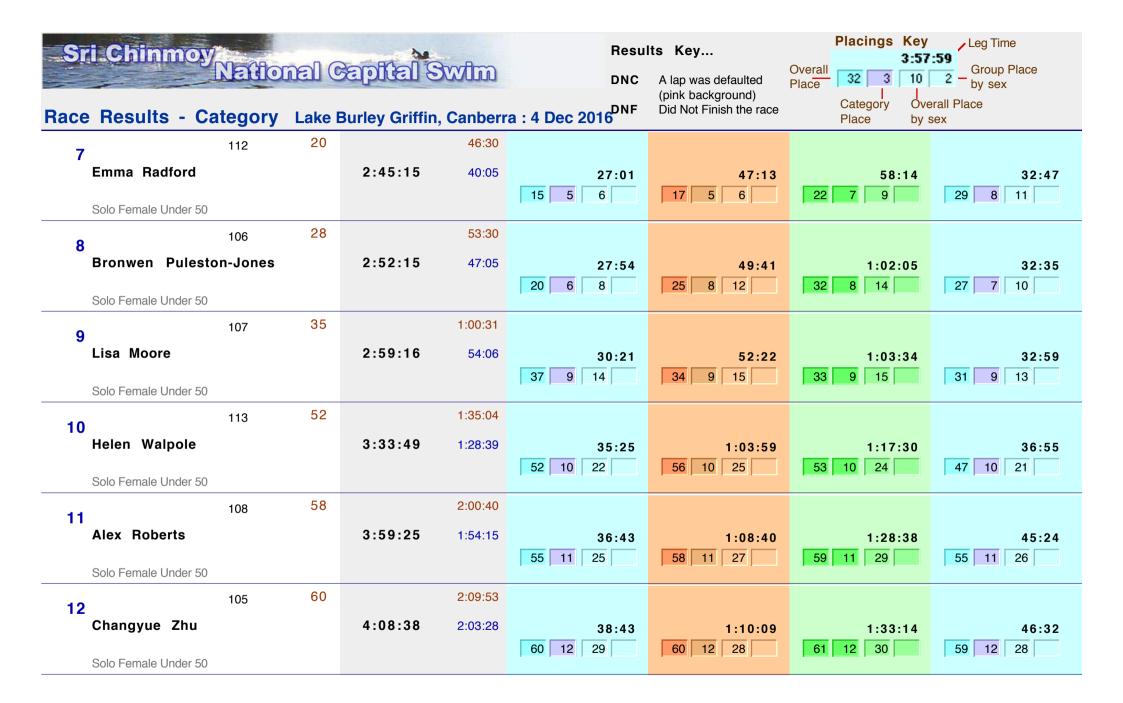
Place by sex

Overall Place

Overall Place

Description:

Solo Female Under	50	12 Entries		O'all Dif		Individual	Leg Splits	
Cat Pl Athlete or Team N	Name	O'all Pl	Race Time	Cat Dif	Swim 1 : 1.79 Km	Swim 2 : 2.53 Km	Swim 3 : 2.76 Km	Swim 4 : 1.87 Km
1	111	2		6:25				
Emma Gillingham			2:05:10		21:21	37:08	42:36	24:05
Solo Female Under 50					3 2 2	3 2 2	1 1 1	2 1 1
2	109	3		8:55				
Isabella Coghlan			2:07:40	2:30	21:20	36:50	44:07	25:23 5 2 2
Solo Female Under 50							3 2 2	3 2 2
3	101	6		22:36				
Jenna Freeman			2:21:21	16:11	22:58	42:33	48:32	27:18
Solo Female Under 50					6 3 3	9 3 3	8 3 3	8 3 3
4	104	15		38:44				
Melissa Joy			2:37:29	32:19	26:31	46:40	53:32	30:46
Solo Female Under 50					13 4 4	16 4 5	10 4 4	18 6 7
5	103	16		43:59				
Anna Doubell			2:42:44	37:34	29:11	48:13	56:10	29:10
Solo Female Under 50					29 8 12	21 6 9	17 6 6	14 4 4
6	110	17		44:01				
Rachael Elkaim			2:42:46	37:36	29:10	48:19	56:02	29:15
Solo Female Under 50					28 7 11	22 7 10	16 5 5	15 5 5





DNC A lap was defaulted (pink background)

DNF Did Not Finish the race

Overall Place

Overall Place

Overall Place

Overall Place

Overall Place

Place

Overall Place

Overall Place

by sex

Solo Female Under 50	Wetsuit	4 Entries	O'all Dif		Individual	Leg Splits	
Cat PI Athlete or Team Name	O'all Pl	Race Time	Cat Dif	Swim 1 : 1.79 Km	Swim 2 : 2.53 Km	Swim 3 : 2.76 Km	Swim 4 : 1.87 Km
1 602	18		45:15				
Sarah Murphy		2:44:00		26:47	47:50	57:30	31:53
Solo Female Under 50 Wetsuit				14 1 5	19 1 7	19 1 8	22 1 9
2 605	32		57:19				
Alison Taylor		2:56:04	12:04	28:43	50:51	1:01:39	34:51
Solo Female Under 50 Wetsuit				26 2 9	31 2 14	31 2 13	37 3 16
3 604	40		1:09:40				
Jessica Slinn		3:08:25	24:25	30:19	56:11	1:07:33	34:22
Solo Female Under 50 Wetsuit				36 3 13	43 3 17	43 3 19	35 2 15
4 603	55		1:41:57				
Jennie Sheppard		3:40:42	56:42	35:01 51 4 21	1:04:52	1:20:52	45:41 56 4 27
Solo Female Under 50 Wetsuit							1 2 1



DNC A lap was defaulted (pink background)

DNF Did Not Finish the race

Overall Place

Overall Place

Overall Place

Overall Place

Overall Place

Place

Overall Place

Overall Place

by sex

Solo Male 50-59:	3 Entries	3		O'all Dif	Individual Leg Splits				
Cat Pl Athlete or Team	Name	O'all Pl	Race Time	Cat Dif	Swim 1 : 1.79 Km	Swim 2 : 2.53 Km	Swim 3 : 2.76 Km	Swim 4 : 1.87 Km	
1	202	23		51:05					
Lloyd Dobson Solo Male 50-59			2:49:50		29:29 33 1 21	50:50	58:10 21 1 13	31:21	
2	203	38		1:06:48					
Chris Mill			3:05:33	15:43	31:11 39 2 25	53:35 39 2 24	1:04:59	35:48	
Solo Male 50-59									
3	201	62		2:12:47					
Tim Garrett			4:11:32	1:21:42	38:10 59 3 31	1:09:46	1:37:13	46:23 58 3 31	
Solo Male 50-59					00 0 01	00 0 02	03 3 32	30 3 31	



DNC A lap was defaulted (pink background)

DNF Did Not Finish the race

Overall Place

Description

Overall Place

Solo Male 50-59	olo Male 50-59 Wetsuit : 2 En			O'all Dif	Individual Leg Splits				
Cat Pl Athlete or Tea	m Name	O'all Pl	Race Time	Cat Dif	Swim 1 : 1.79 Km	Swim 2 : 2.53 Km	Swim 3 : 2.76 Km	Swim 4 : 1.87 Km	
4	703	37		1:04:24					
Peter Turner			3:03:09		29:37 35 1 23	52:26	1:05:38	35:28 40 2 23	
Solo Male 50-59 W	etsuit				1 20		1 22	10 2 20	
2	701	41		1:11:16					
John Macleay			3:10:01	6:52	33:12	55:29	1:06:56	34:24	
Solo Male 50-59 W	etsuit				45 2 28	42 2 26	40 2 23	36 1 21	



DNC A lap was defaulted (pink background)

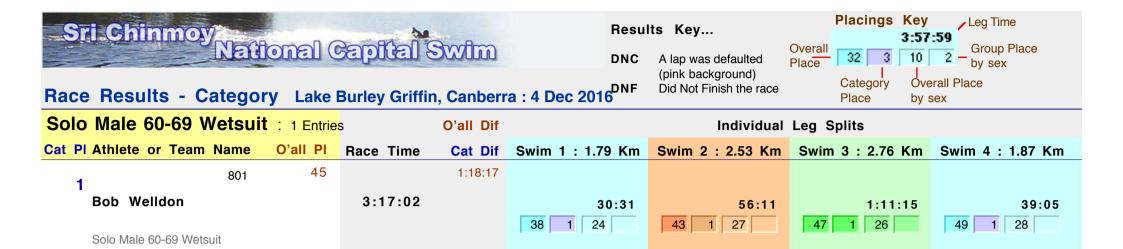
DNF Did Not Finish the race

Overall Place

Description

Overall Place

Solo Male 60-69:	Solo Male 60-69 : 2 Entries				Individual Leg Splits				
Cat Pl Athlete or Team	Name	O'all Pl	Race Time	Cat Dif	Swim 1 : 1.79 Km	Swim 2 : 2.53 Km	Swim 3 : 2.76 Km	Swim 4 : 1.87 Km	
1	302	36		1:00:51					
Greg Gourley			2:59:36		29:31 34 1 22	50:50	1:04:24 34 1 19	34:51	
Solo Male 60-69									
2	301	57		1:55:31					
Jim Donaldson			3:54:16	54:40	33:40	1:02:11	1:29:23	49:02	
Solo Male 60-69									







DNC A lap was defaulted (pink background)

DNF Did Not Finish the race

Overall Place

Description

Overall Place

Solo Male Under 50	: 15	Entries		O'all Dif		Individual	Leg Splits	
Cat Pl Athlete or Team Nam	me	O'all Pl	Race Time	Cat Dif	Swim 1 : 1.79 Km	Swim 2 : 2.53 Km	Swim 3 : 2.76 Km	Swim 4 : 1.87 Km
1 Benjamin Freeman	1	1	1:58:45		20:07	35:15	43:52	19:31
Solo Male Under 50								
2 Eskindir Gavel	2	4	2:08:54	10:09 10:09	21:34	37:15	44:52	25:13
Solo Male Under 50					5 3 3	4 2 2	4 2 2	3 2 2
3 Ned Wisland	3	5	0.10.00	11:44				
Ned Wieland Solo Male Under 50			2:10:29	11:44	21:27	38:06	45:38	25:18 4 3 3
4 Michael Pranckl	7	10	2:32:42	33:57 33:57	24:47	45:21	53:33	29:01
Solo Male Under 50					10 4 7	12 5 9	11 4 7	11 5 8
5	16	11	0.00.40	33:58				
Gary Odewahn Solo Male Under 50			2:32:43	33:58	25:09 11 5 8	44:59	53:33	29:02 12 6 9
6	14	14		36:58				
Ant Schwager			2:35:43	36:58	27:01 15 6 10	45:26 13 6 10	53:54 13 6 9	29:22 16 7 11
Solo Male Under 50								

